

Applied Data Science Project

L5 - 10 practical tips

Giuseppe Rizzo

Turin, October 4, 2022









Customer centricity

Tip #1

- Does the project bring value to a customer?
 - Buy/use depends on the value
- Will the customer easily use the results of the project?
 - The first customer is "who develops the project"
- Can the project be executed?
 - Start from a PoC and assess feasibility (technically, financially)
- Does it make sense for the business of the venture?
 - Alignment with venture strategy



Customer centricity

Tip #1

- Does the project bring value to a customer?
 - Buy/use depends on the value
- Will the custome
 - The first cus amazon
- Can the project t
 - Start from a Poc and assess reasibility (technical

sults of the projec

elops the project

- Does it make sense for the business of the venture?
 - Alignment with venture strategy





Customer feedback

Tip #2

Engage customers at regular intervals to gather their feedback

Think to a feedback in a constructive manner 100% of times even when it may seem out of scope or hard to tolerate

Focus on the outcome (i.e. what is the ultimate goal of the work) rather than the output (i.e. what has been done)



Customer feedback

Tip #2

Engage customers at regular intervals to gather their feedback

Think to a feedbascope

Focus on the out it has been done)



seem out of

output (i.e. what



Fall in love with the problem and not the solution

Tip #3

Solve creatively the problem

Be eager to iterate back from requirements to implementation and backward

Keep it simply, not everything needs to be solved with a neural net, most of the times a random forest makes the trick

Focus on data and historical samples



Fall in love with the problem and not the solution

Tip #3



The company was born to develop devices to entertain people

Initially with cards than with consoles



Be aware of risks and monitor achievements

Tip #4

- Define what are the risks to conduct the project
- Define strategies to mitigate the risks
- Monitor achievements
- Take time to recognize the achievements and to share them with your customers this is fuel for addressing the forthcoming challenges while reassure your clients that the project is real



Share the burden

Tip #5

Projects turn to be successful if they are shared

Share responsibilities with an agreement based on analytical and objective evidences (who's more expert in development, who's in reporting, who's in design)

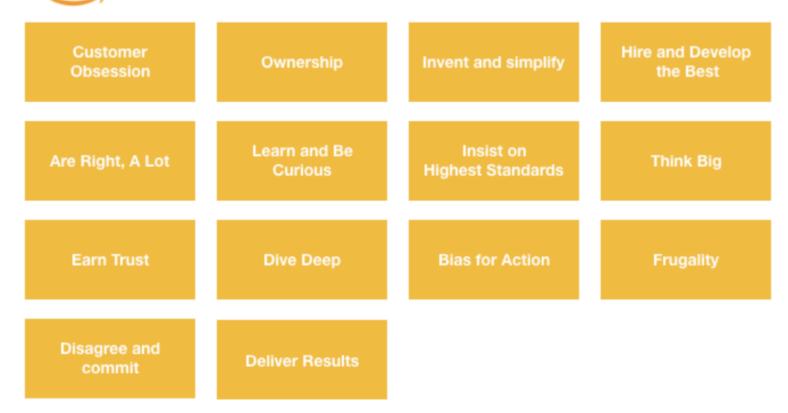
Anybody in the team with clear and leadership roles



Share the burden

.... <u>Tip #5</u>

amazon 14 leadership principles



Leaders care of the projects for any detail, which turns out to be successful for realizing an impactful output





Data Science is interdisciplinary

Tip #6

Activities are diverse

Better to have a multidisciplinary team (people covering different skills)

Work interdisciplinary

Diversity in both background and skills is key



Represent the project with a diagram

Tip #7

Represent the whole value chain from needs, data acquisition, what is done, till customers with blocks

Have self-explanatory blocks that each has an input arrow and an output arrow. Arrows are meant to define the requirements for the execution and the expected output

Be clear which block needs to interact with external APIs or internal pipes

Projects move data (in/out) thus reason in terms of data in/data out rather than source code in/source code out

A clear and well defined diagram speeds up the development as well as eases the communication with clients



Start with some code, visualize it, do folding

Tip #8

Code is an obscure matter for many, even for developers

Start iteratively with a visual tool for coding bits and visualize intermediate results

Though "black on white" is fascinating while programming, it turns out to be a barrier for communication to team members

Notebooks help in having a visualization that encompasses both coding and intermediate results

When the project becomes stable and the team is large and each has dedicated tasks then you can be back on "black on white"



Start with some code, visualize it, do folding

Tip #8

Avoiding having spaghetti coding

Structure coding in sections and describe with one sentence each section

Do code folding in notebooks



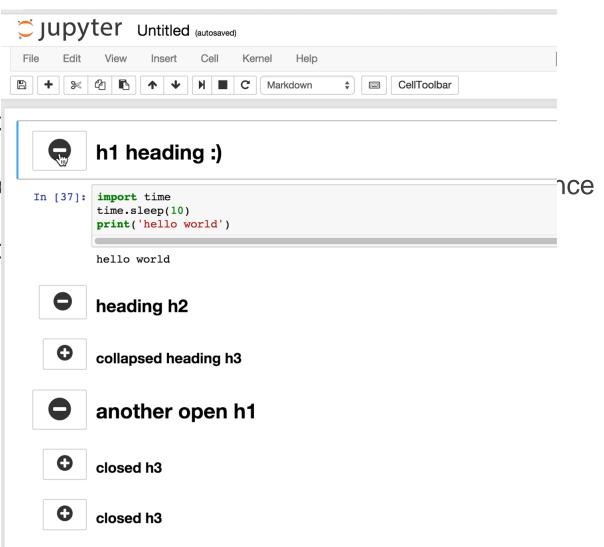
Start with some code, visualize it, do folding

Tip #8

Avoiding having spaghett

Structure coding in sectio

Do code folding in notebo





Models keep running

Tip #9

Losing sight on what is going on in the project

Add notification strategies at certain events such as:

- the model is generated
- the model has been tested
- the model has encountered an issue



Models keep running **Knock Knock**

downloads 69k downloads/month 1k C) Star 2.2k

A small library to get a notification when your training is complete or when it crashes during the process with two Losing sight additional lines of code.

- the mo
- the mo
- the mo

When training deep learning models, it is common to use early stopping. Apart from a rough estimate, it is difficult Add notific: to predict when the training will finish. Thus, it can be interesting to set up automatic notifications for your training. It is also interesting to be notified when your training crashes in the middle of the process for unexpected reasons.

Slack

Similarly, you can also use Slack to get notifications. You'll have to get your Slack room webhook URL and optionally your user id (if you want to tag yourself or someone else).

Python

```
from knockknock import slack_sender
webhook_url = "<webhook_url_to_your_slack_room>"
@slack_sender(webhook_url=webhook_url, channel="<your_favorite_slack_channel>")
def train_your_nicest_model(your_nicest_parameters):
    import time
    time.sleep(10000)
    return {'loss': 0.9} # Optional return value
```

You can also specify an optional argument to tag specific people: user_mentions=[<your_slack_id>, <grandma's_slack_id>].





Versioning and milestones

Tip #10

A project is a living creature, it is necessary to have regular "pictures" of the developments

Avoid versioning only when things are "marvellous" because they will never be

Group versions into milestones to record the work done










Thank you for your attention.

Questions?



00000000



CONTACTS

Giuseppe Rizzo

Program Manager (LINKS Foundation) and Adjunct Professor (Politecnico di Torino)

giuseppe.rizzo@polito.it



FONDAZIONE LINKS

Via Pier Carlo Boggio 61 | 10138 Torino P. +39 011 22 76 150

LINKSFOUNDATION.COM